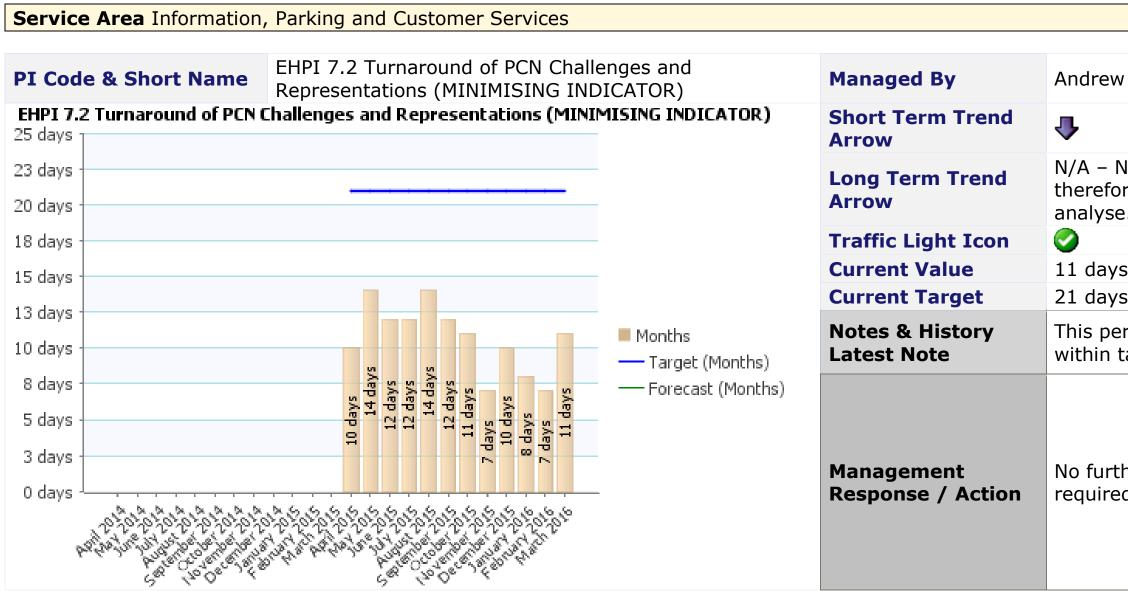
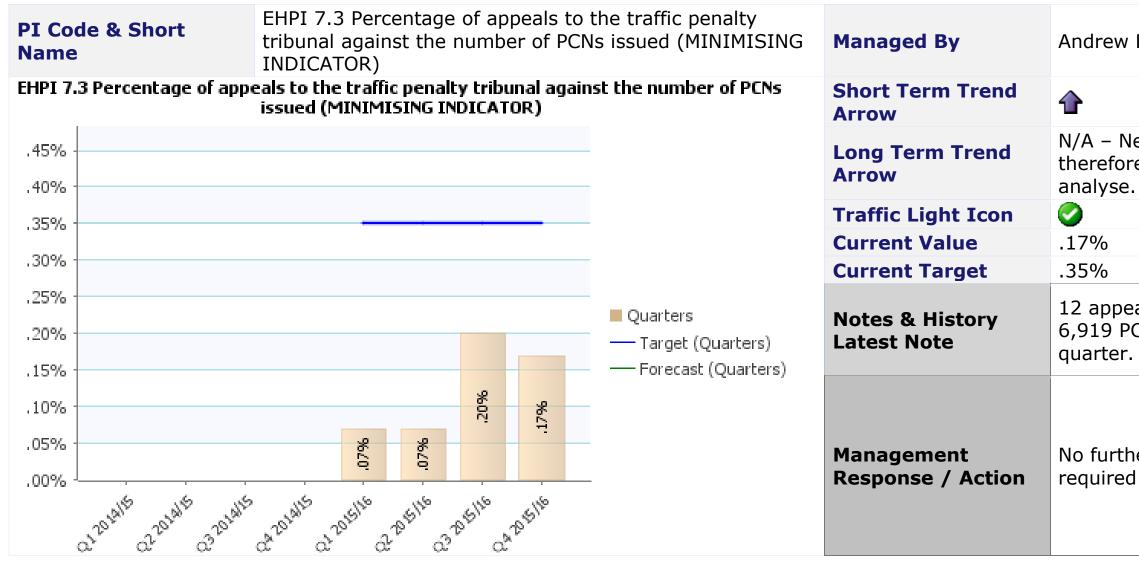
### March 2016/Quarter 4 Executive Corporate Healthcheck 2015/16





w Pulham; Neil Sloper
New indicator for 2015/16 ore no Long term trend to e.
′S
′S
erformance indicator remains target.
ther management response ed at this stage.

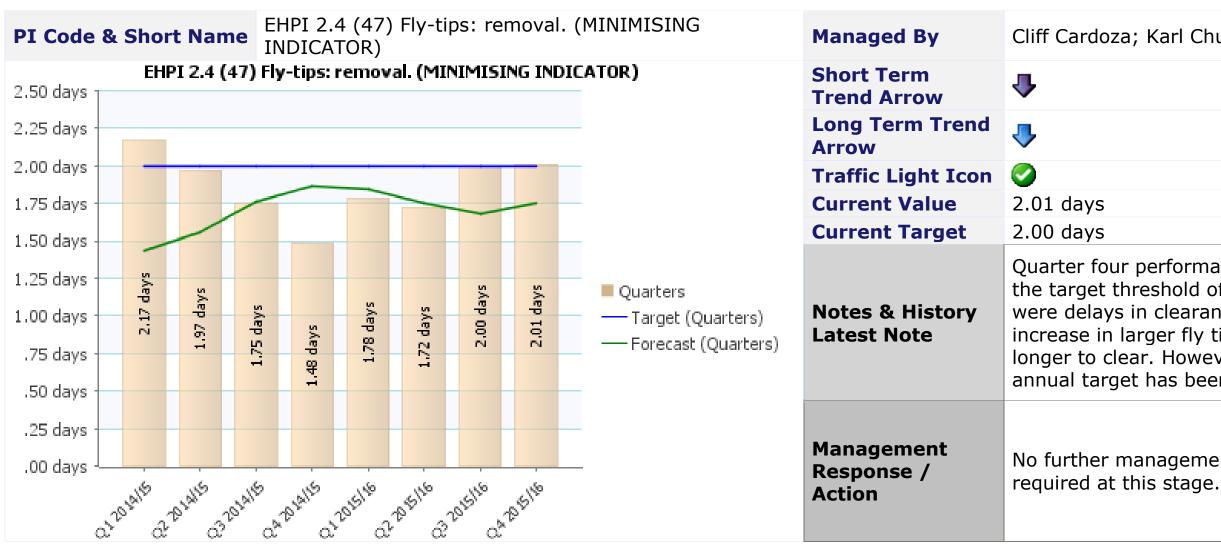


#### Andrew Pulham; Neil Sloper

N/A – New indicator for 2015/16 therefore no long term trend to analyse.

12 appeals received against a total of 6,919 PCNs issued in the last quarter.

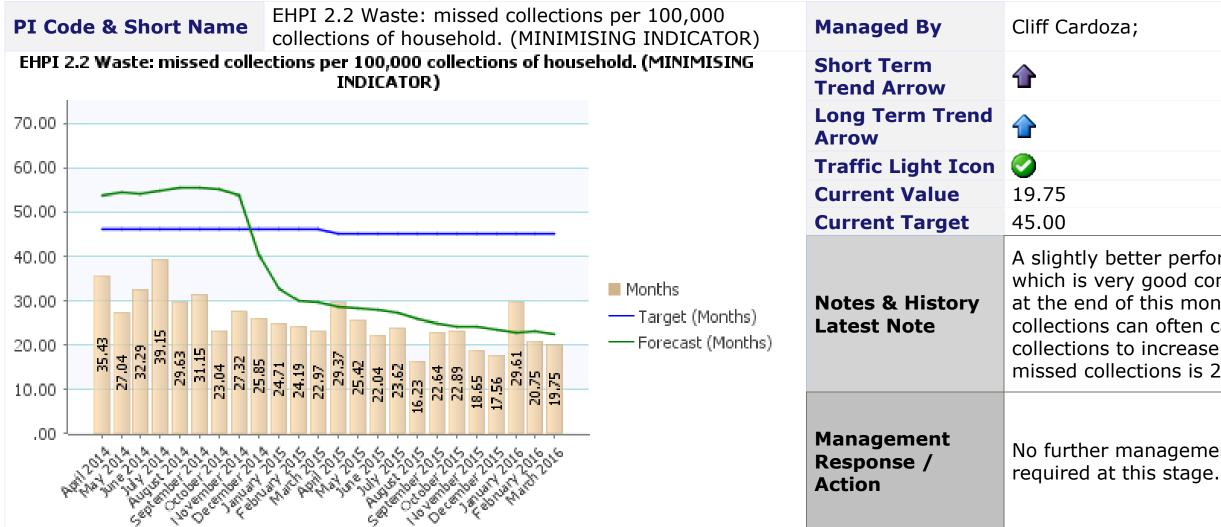
#### Service Area Environmental Services and Leisure



### Cliff Cardoza; Karl Chui

Quarter four performance is just within the target threshold of 2 days. There were delays in clearance due to an increase in larger fly tips which take longer to clear. However the end of year annual target has been achieved.

No further management response



A slightly better performance for March which is very good considering Easter fell at the end of this month and revised collections can often cause missed collections to increase. Annual figure for missed collections is 22.4.

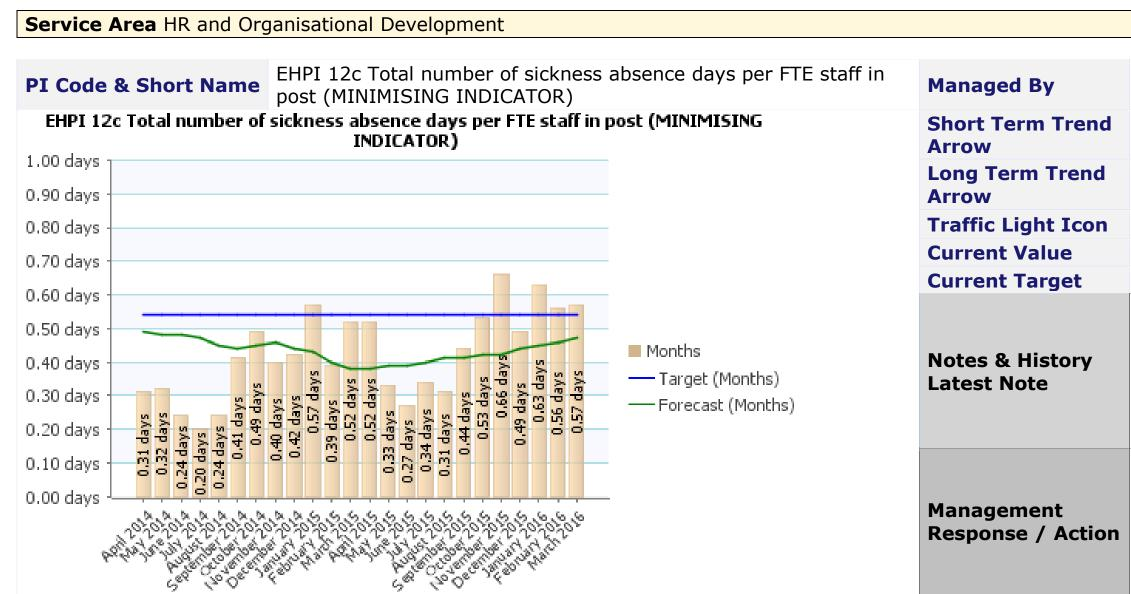
### No further management response

lame IPI 2.6 Percentage of residu		nt for disposa	l out of the total collected.		Managed By Short Term Tree	nd 🔲
70%	(MINIMISING INDI	CATOR)			Arrow	na 🕂
0%					Long Term Tren Arrow	d 🕹
)% -					Traffic Light Ico	n Trend only indica
%					<b>Current Value</b>	56%
%		*	Quarters		<b>Current Target</b>	Trend only indica
47% 45%	49% 50%	50%	— Target (Quarters) — Forecast (Quarters)		Notes & History Latest Note	, The higher perce expected as a re tonnages. Annua
% di <sup>20 kulls</sup> di <sup>20 kulls</sup> di	and a and a and a	2 alshis caalshis			Management Response / Action	No further mana this stage.
Code & Short		ycling ai	age of household waste sent for nd composting. (MAXIMISING	Ma	anaged By	Cliff Cardoza;
I <b>ME</b> IPI 192 Percentage of hou	reuse, rec INDICATO	ycling aı R) or reuse, recy	nd composting. (MAXIMISING	Sh	anaged By ort Term Trend row	Cliff Cardoza;
IPI 192 Percentage of hou	reuse, rec INDICATO	ycling aı R) or reuse, recy	nd composting. (MAXIMISING	Sh Ar Lo	ort Term Trend	
IPI 192 Percentage of hou	reuse, rec INDICATO	ycling aı R) or reuse, recy	nd composting. (MAXIMISING	Sh Ar Lo Ar	ort Term Trend row ng Term Trend	•
IPI 192 Percentage of hou	reuse, rec INDICATO	ycling aı R) or reuse, recy	nd composting. (MAXIMISING	Sh Ar Lo Ar	ort Term Trend row ng Term Trend row	•
ame IPI 192 Percentage of hou 0% 0% 0% 0% 0% 0% 0% 0% 0% 0%	reuse, rec INDICATO	ycling aı R) or reuse, recy	nd composting. (MAXIMISING	Sh Ar Lo Ar Tra Cu	ort Term Trend row ng Term Trend row affic Light Icon	↓         ↓         ↓         ↓         Trend only indicator
Ame HPI 192 Percentage of hou 00% 00% 00% 00% 00% 00% 00% 00% 00% 00	reuse, rec INDICATO	ycling aı R) or reuse, recy	nd composting. (MAXIMISING	Sh Ar Lo Ar Tr Cu Cu	ort Term Trend row ng Term Trend row affic Light Icon irrent Value	Trend only indicator 48.82%

cator
cator
centage for quarter 4 is
result of the lower composting ual figure comes out at 51%
nagement response required at
or
or
posting percentage is less
iod last year despite the total
ng being greater than in
ement response required at

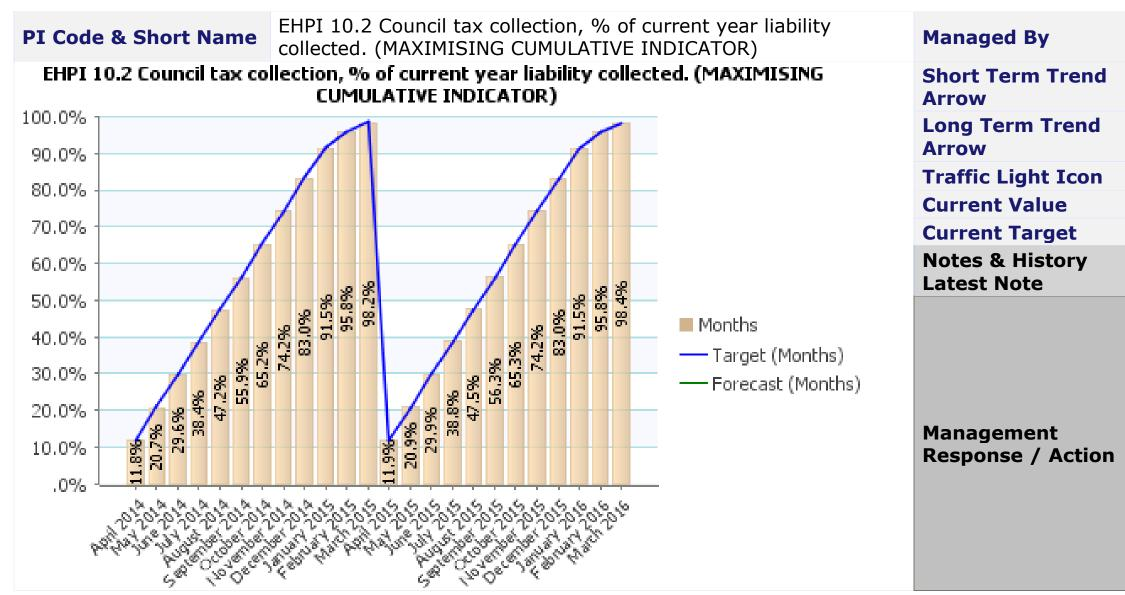
#### Service Area Governance and Risk Management EHPI 8 % of invoices paid on time. (MAXIMISING **PI Code & Short Name** Managed By Chris Gibson INDICATOR) EHPI 8 % of invoices paid on time. (MAXIMISING INDICATOR) **Short Term** ⇧ 100.00% **Trend Arrow** Long Term 99.50% **Trend Arrow** 99.00% **Traffic Light** $\bigcirc$ Icon 98.50% **Current Value** 98.69% 98.00% **Current Target** 98.50% 97.50% 99,499 99,26% Notes & 9660'66 98,90% Months March performance has exceeded target 98.19% 98.78% **History Latest** 97.00% 98.05% 98.28% 98.69% 98.64% 98,85° 98 49% of 98.50%. - Target (Months) 98.1296 Note 97.8496 97.8796 92,90% 96.50% -Forecast (Months) 97.29% 97.27% 97,10% 96,6696 96.6896 96.00% 9660.96 95.50% Management No further management response **Response /** 95.00% required at this stage. Action

#### **Essential Reference Paper 'B'**



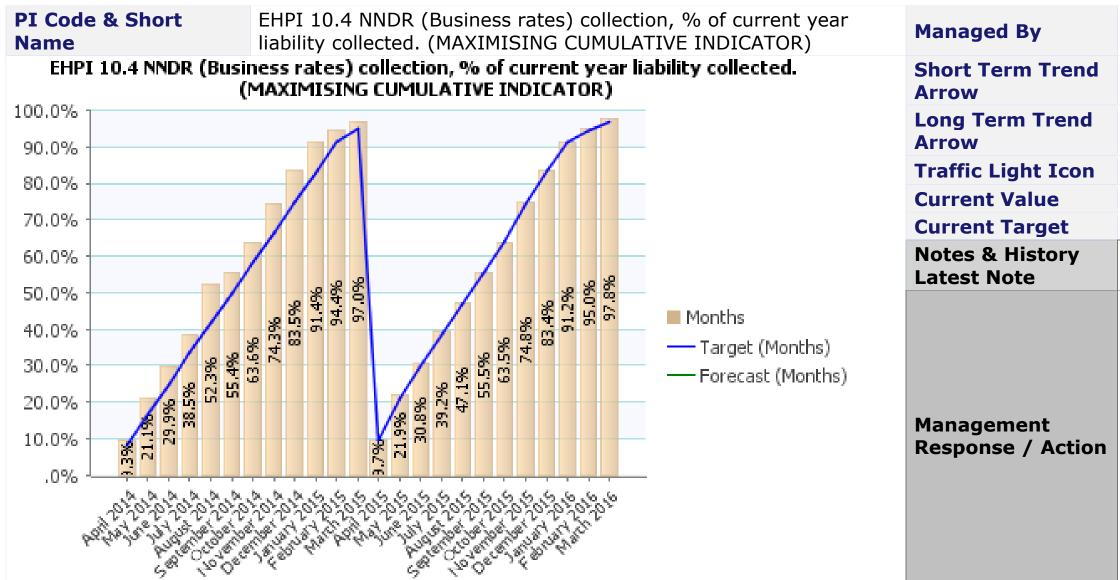
Vicki David; Emma Freeman;
₽
$\bigtriangleup$
0.57 days
0.54 days
Total absence for the year so far is 5.62 days (end of year target is 6.5 days) Over target this month due to higher levels of seasonal short term sickness.
Managers are continuing to keep track of sickness absence cases.

Service Area Revenues and Benefits

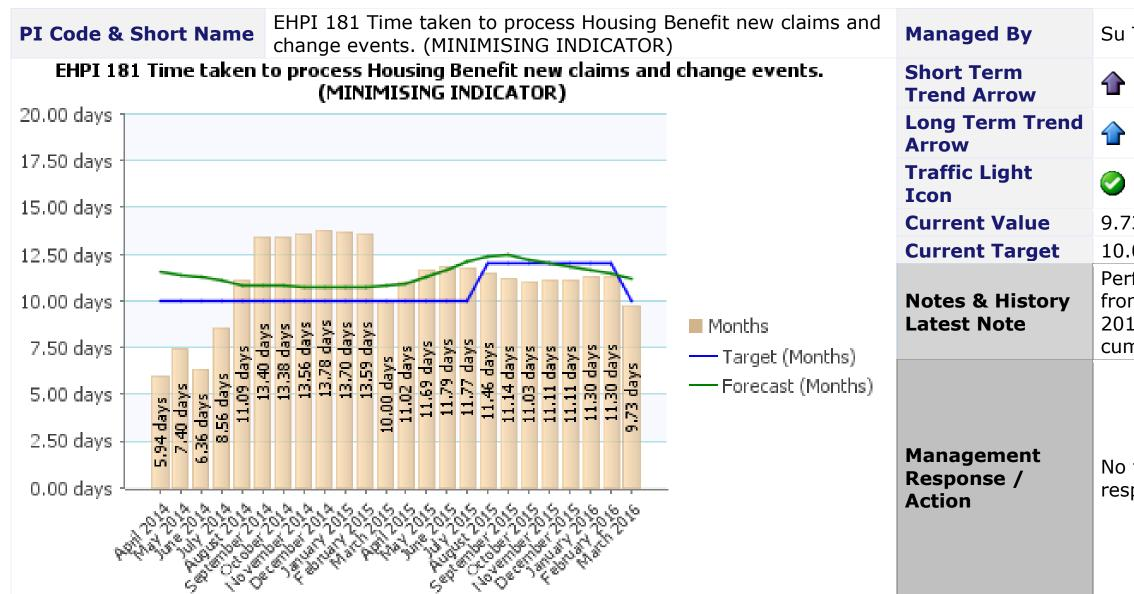


#### **Essential Reference Paper 'B'**

Su Tarran
98.4%
98.3%
Performance on target.



Su Tarran;
97.8%
97.0%
Performance on target.
No further management response required at this stage.



#### Service Area Housing

Name	INDICATOR)							Managed By	Claire Benn	
							he main 5 INDICA	homelessness duty to TOR)	Short Term Trend Arrow	₽
22.5									Long Term Trend Arrow	₽
17.5							-		Traffic Light Icon	N/A – Trenc
15									Current Value	18
12.5				/				_	<b>Current Target</b>	N/A – Trenc
10 7.5 5	9	13	13	19	17	17	8	<ul> <li>Quarters</li> <li>Target (Quarters)</li> <li>Forecast (Quarters)</li> </ul>	Notes & History Latest Note	The number being owed remained ve quarters. He
2.5	`									figure is 459 figure for 20
o.l.alali	5 02 <sup>201415</sup>	3 <sup>2014/15</sup>	14 <sup>201415</sup> 02	2015/116	2015/16	2015/16 C	2015/16		Management Response / Action	No further r required at

#### nett

nd only indicator

nd only indicator

er of households accepted as ed a rehousing duty has very similar for each of the 4 However the total annual 5% higher than the annual 2014/15.

management response t this stage.

	EHPI 153 Number of applic council as homeless. (MINI	plicants that presented to the INIMISING INDICATOR)		Claire Bennett
		Short Term Trend Arrow	₽	
EHPI 153 Number of applicants	s that presented to the council as ho INDICATOR)	omeless. (MINIMISING	Long Term Trend Arrow	
35			Traffic Light Icon	N/A – Trend only in
30			<b>Current Value</b>	30
25		Quarters — Target (Quarters) — Forecast (Quarters)	Current Target	N/A – Trend only ir
			Notes & History Latest Note	The fourth quarter presenting as home same quarter 2014 2015/16 is 113 con four quarters in 202 remains the end of tenancy in the priva wants the property at a higher rent.
చి <sup>ర్</sup> చి <sup>స్</sup> చి <sup>స్</sup>	້ ດີ້ ດີ້ ດີ້ ດີ		Management Response / Action	No further manage this stage.
			•	

#### indicator

#### indicator

er recorded 30 households as meless compared to 23 for the L4/15. The cumulative total for ompared to 99 for the same 2014/15. The primary reasons of an assured short-hold ivate sector where the landlord ty back to either sell or re-let

gement response required at

PI Cod Name	EHPI 151 Number of homeless households living in temporary accommodation at the end of the quarter. (MINIMISING INDICATOR)								Managed By	Claire Bennett	
CUDT 4 C4 Number of beneral and beneral de living in terror and service detion of the and							Short Term Trend Arrow	1			
25			ortin	e quart		1-1151		ICATOR		Long Term Trend Arrow	1
20					_		-	_		Traffic Light Icon	N/A – Trend o
17.5										<b>Current Value</b>	19
15										<b>Current Target</b>	N/A – Trend o
12.5 10 7.5 5	23	19	16	19	50	8	21	19	■ Quarters — Target (Quarters) — Forecast (Quarters)	Notes & History Latest	There were 11 hostel accomm household occo households in remaining 8 ho
2.5										Note	duty: 6 were in accommodatio contained tem
à	81415 02	2014/15	olallis of	201415 a	2015/16 Q2	2015/16	25/10	A2015/16		Management Response / Action	No further man at this stage.

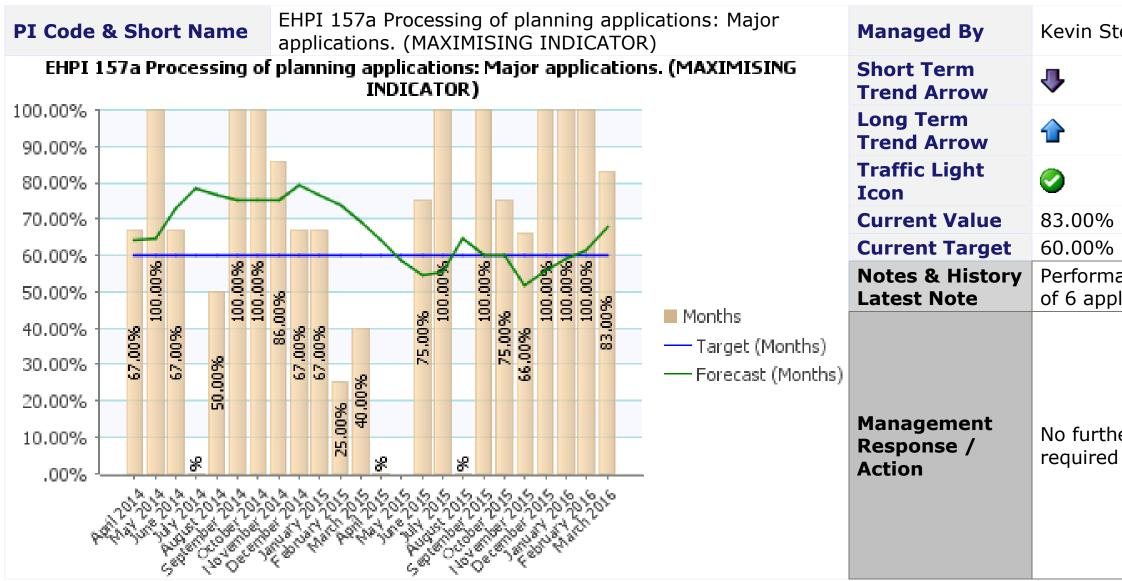
#### tt

only indicator

only indicator 1 households in the council's modation (maximum cupancy is 12) and no n Bed and Breakfast. Of the households all had a homeless in temporary supported ion and 2 were in self mporary accommodation.

anagement response required

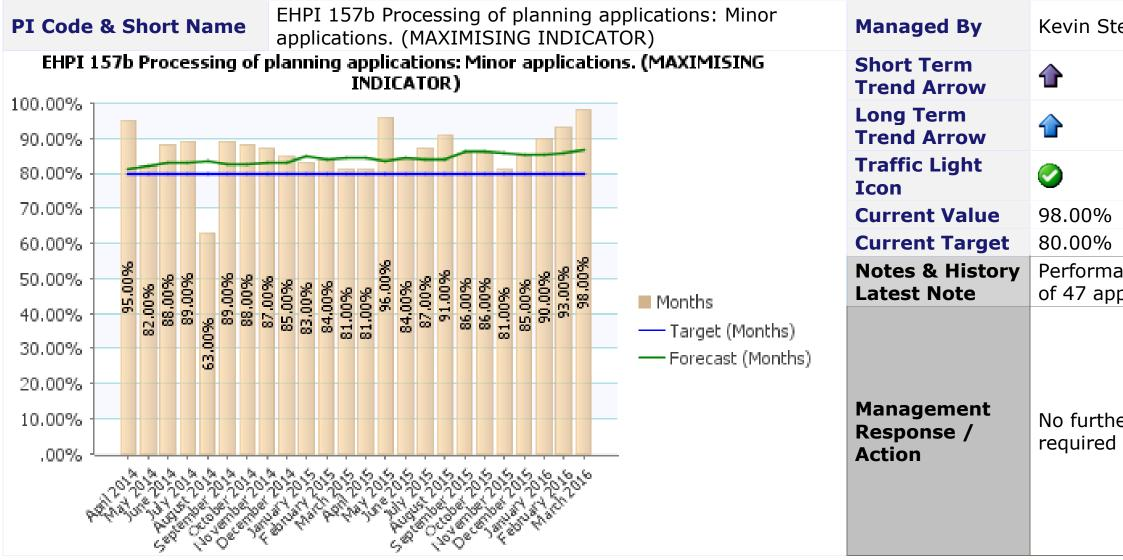
#### Service Area Planning and Building Control



#### **Essential Reference Paper 'B'**

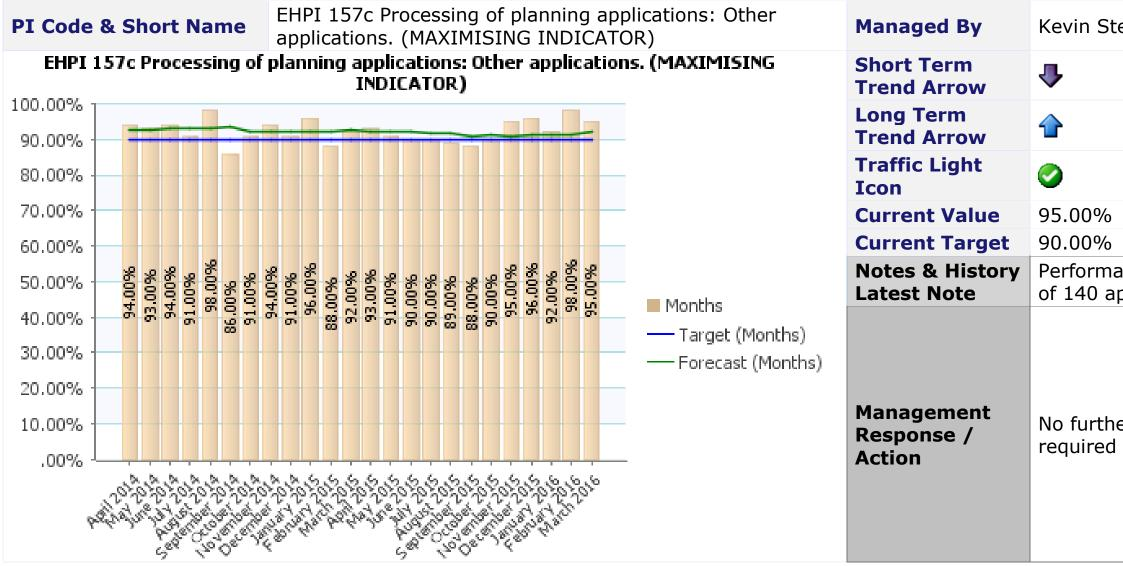
Kevin Steptoe; Alison Young

## Performance exceeding target. 5 out of 6 applications processed on time.



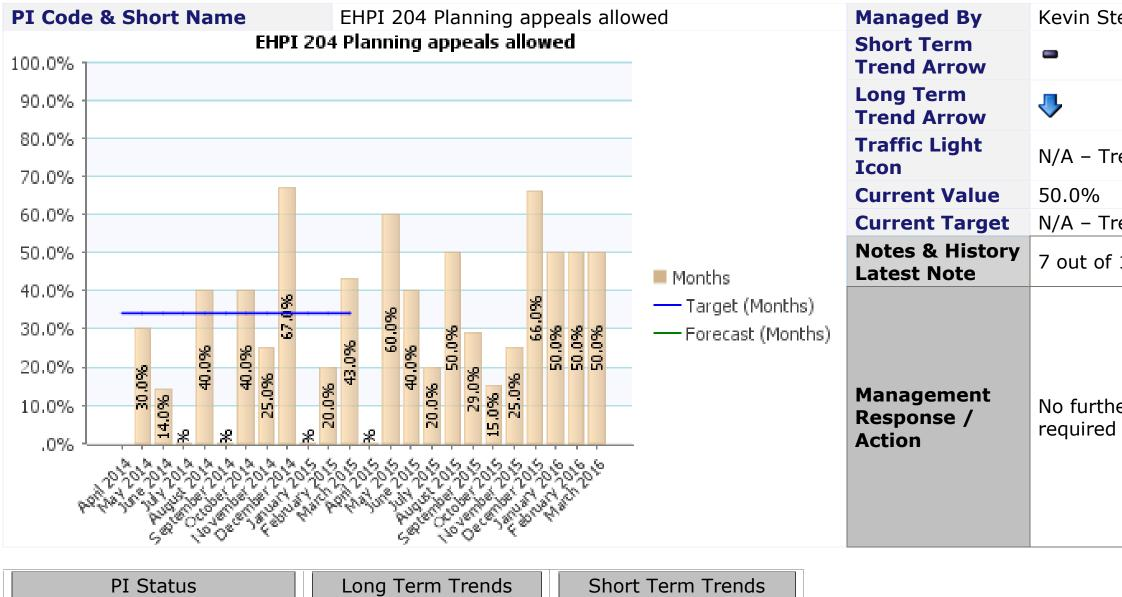
#### Kevin Steptoe; Alison Young

## Performance exceeding target. 46 out of 47 applications processed on time.



#### Kevin Steptoe; Alison Young

## Performance exceeding target. 133 out of 140 applications processed on time.



	PI Status	Long Term Trends			Short Term Trend		
<b>9</b> 6% o	ff target		Improving		1	Improving	
🛆 1% -	5% off target		No Change			No Change	
S OK		4	Getting Worse		4	Getting Worse	

#### Kevin Steptoe; Alison Young

N/A – Trend only indicator

N/A – Trend only indicator

7 out of 14 allowed.